



Booklet 1 - August 2021

In this booklet you will find some fun experiences to do at home

## Enjoy exploring . . . . SCIENCE

We would love to see the wonderful work you are doing at home so please share it and any feedback with use.

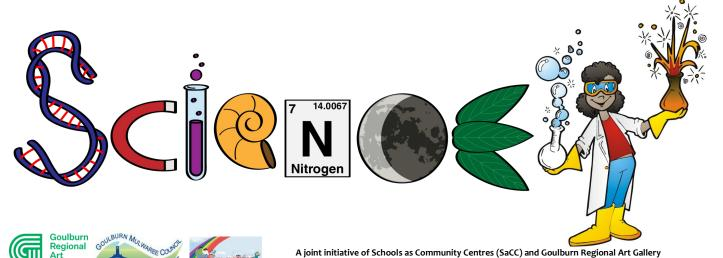
> email photos and feedback to tegan.johnson8@det.nsw.edu.au janet.gordon@goulburn.nsw.gov.au

Please share with your friends and encourage them to join us at Playgroup when we are back to normal.

Also check out

- Goulburn SaCC on Facebook
- The Goulburn Regional Art Gallery's website and have a look at the Education Kits available for current and past exhibitions.

https://goulburnregionalartgallery.com.au/education/resources





<u>Scientific Method Song</u> Tune : Twinkle Twinkle Little Star

Ask a question, make a guess That's called a hypothesis. Plan a fair test do the steps, Look and see just what you get Make a conclusion and repeat Being a scientist is really neat!

> <u>Our Science Song</u> Tune : Mary Had a Little Lamb

Can we learn something New about our world, New about our world ? Can we learn something New about our world and Can we make a guess ? HYPOTHESIS! Can we then Find out if it's true, If it's true, If it's true ? Can we then find out if it's true Through an EXPERIMENT ? EXPERIMENT ! <u>The Weather Song</u> Tune : Twinkle Twinkle Little Star

> Weather, weather What will it be Is the sun out Or will it rain on me

It could snow Or be windy, too The sky might be cloudy Or bright blue


Weather, weather What will it be Is the sun out Or will it rain on me

Twinkle, Twinkle Little Star


Twinkle, twinkle little star, How I wonder what you are. Up above the world so high, Like a diamond in the sky. Twinkle, twinkle little star, How I wonder what you are.



## Borrow Box.



Stars! Stars! Stars! By Bob Barner



Barn on Fire By Stephen Cartwright



Story Box Library is available to Goulburn Mulwaree Library members.


If you're not a member of these libraries, you can join online and get access to e-resources.













The 3 Little Pigs By Joseph Jacobs

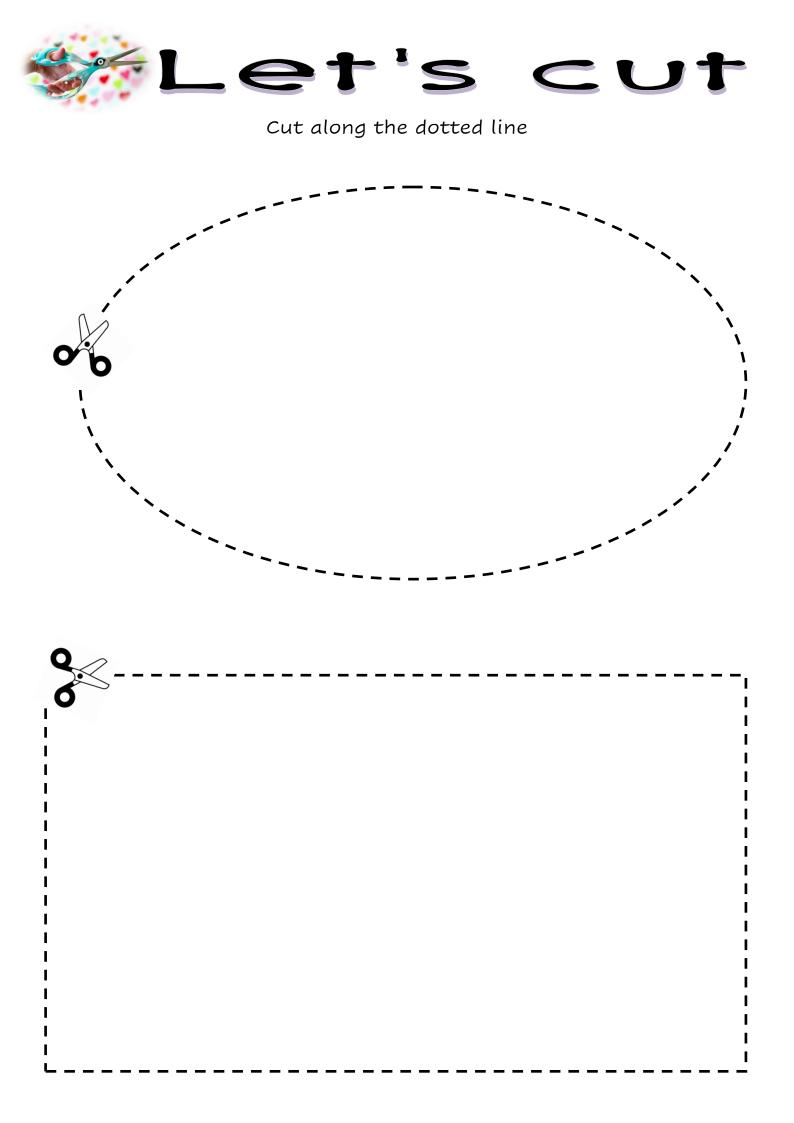




Heads and Tails Insects By John Canty Read by Kate Tucker



The Terrible Plop By Ursula Dubosarsky Read by Ursula Dubosarsky





You will need :

- 2 tablespoons sugar
- 1 cup milk
- <sup>1</sup>/<sub>2</sub> teaspoon vanilla extract
- $^{1}/_{2}$  cup salt

Ice cubes


- 1 large Ziploc bag
- 1 sandwich size Ziploc bag


Optional - gloves or tea towel to keep fingers warm

How to :

- Mix sugar, milk and vanilla extract in sandwich size Ziploc bag and seal tightly
- Fill large Ziploc bag half way with ice cubes
- Pour salt over ice cubes
- Place milk filled Ziploc bag in ice filled Ziploc bag and seal
- Make sure large Ziploc bag is sealed tightly
- Shake and shake and shake for about 5 minutes (you might like to wear gloves or wrap bag in tea towel)
- Check to see if milk has turned to hard ice cream, if not, shake a little more until hard enough
- Rinse the outside of sandwich size Ziploc bag to remove salt
- Scoop ice cream into a bowl and enjoy !!!







Let's draw

Grab your pencils and find a comfy spot in front of your favourite place in your garden. Look around, now draw what you see

